

इंडियन ऑयल कॉर्पोरेशन लिगिटेड बॉगाइगॉव रिफाइनरी

प्राचान्य : शालीगी : 700 085 जिला : विशंग (असन)

Indian Oil Corporation Limited Bongalgaon Refinery

P.O.: Dhalgaon, Det.: Chirang, Assam 783888

Prone : 03664-

Email

Webstell www.lock.com FAX : 08664-



रिफाइनरी प्रभाग Refineries Division

REF: IOC/BGR/ENV/MSQ/MoEF&CC/2018-19/01

Date: 20.12.2018

The Chief Conservator of Forests Regional Office, North East Region Ministry of Environment & Forests & Climate Change Law-U-SIB, Lumbatngen, Near M.T.C. Workshop, Shillong – 793021

Subject: Half yearly Report for the period of 1st April 2018 to 30th September 2018 for MS Quality Improvement Project

Dear Sir.

With reference to above, we are enclosing the Six Monthly Report for the period of 1st April 2018 to 30th September 2018 for your kind perusal. The reports are being sent as per EIA Rules, 2006 on the "Environmental Clearances" issued by MoEF&CC to Bongaigaon Refinery, (BGR) for "MS Quality Improvement Project".

Thanking you,

Yours laitfifully,

(A.Basumatary) DGM (HSE)

Copy to:

- Member Secretary, Pollution Control Board, Assam-Bamunimaidam, Guwahati - 781 021
- Zonal Officer, Central Pollution Control Board Eastern Zonal Office, 'TUM-SIR', Lower Motinagar, Near Fire Brigade H.Q., Shillong – 793014

Half yearly Report for MS Quality Improvement Project

(1st April 2018 to 30th September 2018)



Submitted by:

Indian Oil Corporation Limited
Bongaigaon Refinery

P.O: Dhaligaon District: Chirang. Assam

Compliance Status w.r.t. Env. Clearance of MS Quality Improvement Project

Six Monthly Status Report for the period (1st April 2018 to 30th September 2018)

Environmental Clearance for "MS Quality Improvement Project (Light Naphtha Isomerisation using existing Xylene Isomerisation unit)" at Dhaligaon, Chirang, Assam by M/s Bongaigaon Refinery & Petrochemicals Ltd. vide MoEF letter No. J.11011/1171/2007-IA-II (I) dated 5/02/2008.

Project was commissioned in September, 2011

INDEX:

SI. No	Conditions	Status		
1.	General conditions and Compliance status of MS Quality improvement Project.	Annexure- A		
2.	Six monthly Stack Monitoring/ Air Quality Data	Furnished in Appendix-A1		
3.	Six monthly effluent discharged Quality	Furnished in Appendix-A2		
4.	Tree Plantation Data	Furnished in Appendix-A3		
5.	Additional Information	Furnished in Appendix-A4		
6.	Fugitive Emission Data	Furnished in Appendix-A5		
7.	Annual return of hazardous waste	Furnished in Appendix-A6(a)		
8.	Authorization from PCBA under Hazardous Waste (Management, Handling and Transboundary Movement Rules 2008)	Furnished in Appendix-A6(b)		
9.	Details of Waste water treatment and disposal system	Furnished in Appendix-A7		
10.	Quarterly Noise Survey Report.	Furnished in Appendix-A8		
11.	Status of Rainwater Harvesting	Furnished in Appendix-A9		
12.	Screen Shot of IOCL Website upload of report	Furnished in Appendix-A10		
13.	Organ gram of HSE Department	Furnished in Appendix-A11		
14.	Gazette Notification of BGR Quality Control laboratory (QC Lab) approval under Environment (Protection) Act	Furnished in Appendix-A12		
15.	Employees Occupational Heath Check up Status	Furnished in Appendix-A13		
16.	Flare system.	Furnished in Appendix-A14		

Annexure- A

SI No	Specific Conditions	Compliance Status
i	The company shall comply with new standards/norms that are being proposed by the CPCB for petrochemical plants and refineries.	Basic Design Engineering Package / Process Package have been prepared in line with the revised standards / norms for Oil Refinery and implemented in the project.
ii	The company shall comply with all the stipulations of environmental clearance issued vide File No. – 11011/375/2006-IA.II (I) dated 22 nd March, 2007.	BGR had advertised "Public Notice" in three local news papers that are widely circulated in the region namely "The Assam Tribune" English daily, "Asomiya Pratidin" an Assamese daily & "Sanseyari Bodosa" a Bodo daily on 26 th February, 2008.
iii	The process emissions (SO2, NOx, HC, VOCs and Benzene) from various units shall conform to the standards prescribed by the Assam State Pollution Control Board from time to time. At no time, the emission levels shall go beyond the stipulated standards. In the event of failure of pollution control system(s) adopted by the unit, the unit shall be immediately put out of operation and shall not be restarted until the desired efficiency has been achieved.	Detailed Engineering for the project was carried out considering the revised standards / norms for Oil Refinery and conditions /guidelines issued by SPCB. Environment Monitoring and control facilities are installed to achieve the stipulated standards.
iv	The improvement project shall be through the retrofitting of existing Xylene fractionation, Isomerisation and Parex units and within the existing land.	The improvement project is only through the retrofitting of existing Xylene Fractionation, Isomerisation and Parex units and within the existing land.
V	Quarterly monitoring of fugitive emissions shall be carried out as per the guidelines of CPCB by fugitive emission detectors (GMI Leak Surveyor) and reports shall be submitted to the Ministry's regional office at Shillong.	Quarterly monitoring of fugitive emissions is carried out. The quarterly reports for the period of 1 st April 2018 to 30 th September 2018 are attached as Appendix-A5 .
vi	For control of fugitive emission all unsaturated hydro carbon will be routed to the flare system and the flare system shall be designed for smoke less burning.	Taken care during implementation of the project.
vii	The company shall strictly follow all the recommendation mentioned in the charter on corporate responsibility for environmental protection (CREP)	The company followed all the recommendation mentioned in the charter on Corporate Responsibility for Environmental Protection (CREP) prior to coming of the Revised Standards applicable to refinery for Environment Protection.
viii	Occupational health surveillance of worker shall be done on a regular basis and records maintained as per the Factory Act.	Already in compliance. The quarterly reports for the period of 1 st April 2018 to 30 th September 2018 are attached as Appendix-A13 .

SI. No.	Specific Conditions	Compliance Status	
	Greenbelt shall be developed to mitigate the effect of fugitive emission all around the plant in a	Greenbelt is already existed. More than 33% of plant area is having green cover.	
ix	minimum 30% plant area in consultation with DFO as per CPCB guidelines.	Tree Census has been carried out through DFO Chirang District in 2013 where 84545 Nos. of grown up trees were enumerated.	
		The company is planting around 5000 nos. of tree every year as a part of its corporate MOU. In the year 2018-19, till 30th September'2018, BGR has planted 14507 nos. of trees.	
	The Company shall make the suitable arrangement for disposal of catalyst waste and	Complied.	
х	alumina balls. The report of waste disposal shall be submitted to Ministry's Regional Office at Shillong.	Please refer Appendix-A6(a).	
	The Company shall take necessary measures to prevent fire hazards, containing oil spill and soil	Complied.	
xi	remediation as needed. At place of ground flaring, the overhead flaring stack with knockout drums shall be installed to minimize gaseous emissions during flaring.	Necessary measures are in place to prevent fire hazards, containment of oil spill.	
xii	To prevent fire and explosion at Oil and Gas facility, potential ignition sources should be kept to a minimum and adequate separation distance between potential ignition sources and flammable material shall be in place.	All necessary precautions are in place as per OISD Guidelines.	

B. General Conditions

S. No.	General Conditions	Compliance status
i	The project authorities must strictly adhere to the stipulations made by the concerned State Pollution Control Board (SPCB) and the State Government and any other statuary body.	Taken care during implementation of the project.
ii	No further expansion or modification in the project shall be carried without prior approval of the Ministry of Environment and Forests. In case of deviations or alternations	Noted. EC was granted by MoEF&CC to BGR for IndMax & BS-VI projects vide letter F. no.J11011/48/2016-IA-II (I), Dated 19 th Apr'2017.
	in the project proposal from those submitted to the Ministry for clearance, a fresh reference shall be made to the Ministry.	The project aims to enhance expansion of Crude processing from 2.35 to 2.7 MMTP, DHDT capacity from 1.2 to 1.8 MMTP, HGU from 25 KTPA to 30 KTPA, CRU-MSQ revamp and SDS/SRU unit.
iii	At no time, the emissions should go beyond the prescribed standards. In the event of failure of any pollution control system, the respective well site should be immediately put out of operation and should not be restarted until the desired efficiency has been achieved. Provision of adequate height of stack attached to DG sets & flare is to be done.	Taken care during implementation of the project. Emission data for the period of 1 st April 2018 to 30 th September 2018 are attached as Appendix - A1. No DG set was installed for the project.
iv	Wastewater shall be properly collected and treated so as to conform to the standards prescribed under EP Act & Rules and mentioned in the Consents provided by the relevant SPCB.	Waste water treatment and disposal system is designed to conform to this norm. Detail of Waste water treatment and disposal system is attached as Appendix-A7 . Treated Effluent and discharge water quality from refinery is attached as Appendix-A2 .

SL. No.	General Conditions	Compliance status
V	The overall noise levels in and around the premises shall be limited within the prescribed standards (75 dBA) by providing noise control measures including acoustic hoods, silencers, enclosures etc. on all sources of noise generation. The ambient noise levels should conform to the standards prescribed under EPA Rules, 1989 viz. 75 dBA (day time) and 70 dBA (night time).	Taken care during implementation of the project. Quarterly Noise Survey is being carried out regularly. Quarterly Reports for the period of 1 st April 2018 to 30 th September 2018 are attached as Appendix-A9 .
Vi	The project authorities must strictly comply with the provisions made in Manufacture, Storage and Import of Hazardous Chemicals Rules 1989 as amended in 2008 for handling of hazardous chemicals etc. Necessary approvals from Chief Controller of Explosives must be obtained before commission of the expansion project, if required. Requisite On-site and Off-site Disaster Management Plans will be prepared and implemented.	Complied.
Vii	Disposal of hazardous wastes shall be as per the Hazardous Wastes (Management and Handling) Rules, 2008. Authorization from the State Pollution Control Board must be obtained for collections / treatment/storage/ disposal of hazardous wastes.	Complied. Authorization from PCBA for Hazardous Waste (Management, Handling and Transboundary Movement Rules 2008) is attached as Appendix –A6(b).
viii	The project authorities will provide adequate funds as non-recurring and recurring expenditure to implement the conditions stipulated by the Ministry of Environment and Forests as well as the State Government along with the implementation schedule for all the conditions stipulated herein. The funds so provided should not be diverted for any other purposes.	Sufficient fund is being made available at the time of implementation and operational phase of the project.
ix	The company shall develop rain water harvesting structures to harvest the runoff water for recharge of ground water.	16 nos. of Rooftop Rainwater Harvesting Projects has been implemented covering roof area of around 17440 SQM having potential volume of rainwater harvesting around 46727M³. The harvested rainwater for ground water recharge is through recharge pits and recharge trench on the basis of technical details and guidelines from Central Ground Water Board, North Eastern Region, Guwahati. Details attached as Appendix -A9.
Х	The stipulated conditions will be monitored by the concerned Regional Office of this Ministry /Central Pollution Control Board/State Pollution Control Board. A six monthly compliance report and the monitored data should be submitted to them regularly. It will also be displayed on the Website of the Company.	Complied.

Sr. No.	General Conditions	Compliance status
xi	The Project Proponent should inform the public that the project has been accorded environmental clearance by the Ministry and copies of the clearance letter are available with the State Pollution Control Board/ Committee and may also be seen at Website of the Ministry of Environment & Forests at http://www.envfor.nic.in. This should be advertised within seven days from the date of issue of the clearance letter at least in two local newspapers that are widely circulated in the region of which one shall be in the vernacular language of the locality concerned and a copy of the same should be forwarded to the concerned Regional office of this Ministry.	BGR had advertised "Public Notice" in three local news papers that are widely circulated in the region namely "The Assam Tribune" English daily, "Asomiya Pratidin" an Assamese daily & "Sanseyari Bodosa" a Bodo daily on 26th February, 2008. The information is already submitted to statutory agencies.
xii	A separate environment management cell with full fledged laboratory facilities to carry out various management and monitoring functions shall be set up under the control of a Senior Executive.	BGR is having a separate environmental management cell of HSE department and full fledged laboratory to carry-out environment management and monitoring functions. Organogram of HSE Department is
		attached as Appendix-A11 .
		BGR Quality Control laboratory (QC Lab) is NABL accredited and CPCB approved under Section 12 & 13 of Environment (Protection) Act 1986 and notified in the Govt. of India Gazette no. 272 dated July 4, 2016 vide notification number Legal 42(3)/ 87 dated 7th March 2016. (Copy attached as Appendix-A12).
xiii	The project authorities shall inform the Regional Office as well as the Ministry, the date of financial closure and final approval of the project by the concerned authorities and the date of start of the project	Last capitalization date was 08/01/2015.

APPENDIX -A1

STACK MONITORING DATA: (1st April 2018 to 30th September 2018)

A. SO₂ Emission (mg/Nm³):

Stocke	Emission Ctd	Observed value			
Stacks	Emission Std.	Min	Avg.	Max	
CDU-I		73	258	686	
CDU-II		5	267	511	
DCU-I		82	371	884	
DCU-II	1700	8	235	602	
СРР		32	138	374	
Reformer		10	107	359	
HO-1	μ	2.3	23	57	
Isomerisation	For F	6	17	77	
DHDT		3	22	270	
HGU		2	4	9	
SRU		89	184	650	
GTG		8	27	48	

B. NO_x Emission (mg/Nm³):

Stacks	F	Observed value			
	Emission Std.	Min	Avg.	Max	
CDU-I		86	87	87	
CDU-II]	21	164	266	
DCU-I]	20	39	72	
DCU-II	450 350	52	198	445	
СРР		32	102	393	
Reformer	II II	22	102	199	
HO-1	0. 0.	3	6	9	
Isomerisation		16	39	61	
DHDT	For	2	97	268	
HGU] [7	14	34	
SRU		No Analyser			
GTG		27	61	75	

C. PM Emission (mg/Nm³)

Stacks	Fusianian Otal	Observed value		
	Emission Std.	Min	Avg.	Max
CDU-I		1.1	2.4	3.6
CDU-II		0.1	4.5	12.8
DCU-I		1.0	2.4	3.7
DCU-II		0.2	8.9	86.4
CPP	100	2.6	3.0	3.7
Reformer	<u>"</u> "	0.2	0.2	4.6
HO-1/2	.0. F. O.	0.6	1.2	3.3
Isomerisation	For F	0.3	6.1	13.7
DHDT	<u> Я</u> г	0.7	2.3	5.6
HGU		0.3	2.3	4.8
SRU		17.2	35.0	133.0
GTG		1.3	6.9	11.6

STACK MONITORING DATA: (1st April 2018 to 30th September 2018)

D. CO Emission (mg/Nm³)

	Emission	Observed value			
Stacks	Std.	Min	Avg.	Max	
CDU-I		0.1	4.2	15.4	
CDU-II		1.8	26.8	312.0	
DCU-I		2.2	5.3	18.4	
DCU-II		0.2	56.7	135.5	
СРР	200	1.2	14.6	30.4	
Reformer	II II	0.5	9.9	19.0	
HO-1/2	or F.O.	0.5	9.9	20.7	
ISOMERISATION	For	0.3	9.9	19.0	
DHDT		1.0	7.0	13.9	
HGU		6.5	16.2	18.0	
SRU		0.9	16.9	18.8	
GTG		2.3	3.9	4.9	

E. Ni + V Emission (mg/Nm³):

Stacks	Emission	Observed value		
Stacks	Std.	Min	Avg.	Max
CDU-I		BDL	BDL	BDL
CDU-II		BDL	BDL	BDL
DCU-I		BDL	BDL	BDL
DCU-II		BDL	BDL	BDL
СРР	5.	BDL	BDL	BDL
Reformer	o Ö	BDL	BDL	BDL
HO-1/2	For F.O.	BDL	BDL	BDL
ISOMERISATION		BDL	BDL	BDL
DHDT		BDL	BDL	BDL
HGU		BDL	BDL	BDL
SRU		BDL	BDL	BDL
GTG		BDL	BDL	BDL

AMBIENT AIR QUALITY AROUND BGR COMPLEX (Average of monthly sample Schedule – VII) (1st April 2018 to 30th September 2018)

	1	1	1		1	1	1
	Station	Continuous Monitoring Station	Near Tube Well No.14	Near LPG Bottling plant	Rural Health Centre	Bartala Rail Gate	Near TW No.7 in Township
1	SO ₂ (Std. 50/80 μg/m	³)					
	Min	0.03	4.80	4.20	4.50	4.20	5.00
	Average	8.36	6.25	6.25	6.67	6.31	5.92
	Max	46.83	7.80	7.80	8.50	8.50	6.50
	No. of observation	Continuous	55	55	55	55	55
2	NO ₂ (Std. 40/80 μg/m	³)					
	Min	3.38	9.20	9.20	9.20	9.20	9.20
	Average	7.72	11.20	11.19	12.04	11.12	10.74
	Max	13.47	13.50	13.50	15.20	13.80	11.80
	No. of observation	Continuous	55	55	55	55	55
3	PM-10 (Std. 60/100 μ	g/m³)	,				•
	Min	49.1	16.0	34.0	40.0	38.0	30.0
	Average	53.9	52.3	52.0	59.3	56.7	45.9
	Max	59.6	70.0	70.0	78.0	74.0	62.0
	No. of observation	Continuous	55	55	55	55	55
4	PM-2.5 (Std. 40/60 μς	g/m³)	,				•
	Min	3.1	16.0	15.0	18.0	18.0	14.0
	Average	12.8	24.9	24.6	28.3	27.1	21.5
	Max	48.8	34.0	34.0	38.0	36.0	30.0
	No. of observation	Continuous	55	55	55	55	55
5	Ammonia (Std. 100/4	.00 μg/m³)					
	Min	3.02	6.80	6.20	6.50	5.80	8.00
	Average	5.24	9.89	9.69	9.79	9.71	9.67
	Max	13.77	12.80	12.80	12.80	12.50	11.80
	No. of observation	Continuous	55	55	55	55	55
6	Pb (Std. 0.5/1.0 μg/m	³)					
	Min		BDL	BDL	BDL	BDL	BDL
	Average		BDL	BDL	BDL	BDL	BDL
	Мах		BDL	BDL	BDL	BDL	BDL
	No. of observation		55	55	55	55	55

7	Arsenic (As) (Std. 6 ng/m3)							
	Min		BDL	BDL	BDL	BDL	BDL	
	Average		BDL	BDL	BDL	BDL	BDL	
	Max		BDL	BDL	BDL	BDL	BDL	
	No. of observation		55	55	55	55	55	
8	Ni (Std. 20 ng/m3)			•	1		•	
	Min		BDL	1.50	1.40	1.20	BDL	
	Average		BDL	1.95	2.24	2.03	BDL	
	Max		BDL	2.20	3.50	2.80	BDL	
	No. of observation		55	55	55	55	55	
9	CO (Std. 2/4 mg/m3	3)						
	Min	0.01	BDL	BDL	BDL	BDL	BDL	
	Average	0.24	BDL	BDL	BDL	BDL	BDL	
	Max	1.00	BDL	BDL	BDL	BDL	BDL	
	No. of observation	Continuous	55	55	55	55	55	
10	Ozone (Std.100/180	µg/m³ for 8 hrs	s/1 hr)	l			I	
	Min	21.0	14.0	12.0	12.0	14.0	12.0	
	Average	30.8	19.7	18.8	20.0	20.1	18.4	
	Max	40.8	25.0	24.0	26.0	25.0	22.0	
	No. of observation	Continuous	55	55	55	55	55	
11	Benzene (Std. 5 µg/	m³)						
	Min	0.30	BDL	0.15	BDL	BDL	BDL	
	Average	0.36	BDL	0.15	BDL	BDL	BDL	
	Max	0.43	BDL	0.15	BDL	BDL	BDL	
	No. of observation	Continuous	55	55	55	55	55	
12	Benzo (a) Pyrene (S	td. 1 ng/m³)						
	Min		BDL	BDL	BDL	BDL	BDL	
	Average		BDL	BDL	BDL	BDL	BDL	
	Max		BDL	BDL	BDL	BDL	BDL	
	No. of observation		55	55	55	55	55	

	Average of Six Stations											
Parameter	SO ₂	NO ₂	PM- 10	PM-2.5	NH ₃	Pb	As	Ni	Benzo (a) Pyrene	со	C ₆ H ₆	O ₃
Unit	μg/m³					ng/m³			mg/m	μg	/m³	
NAAQ Std. 2009	50/ 80	40/ 80	60/ 100	40/ 60	100/ 400	0.5/ 1.0	Max 6	Max 20	Max 1	2/4	Max 5	100/ 180
Min	0.03	3.38	16.00	3.13	3.02	BDL	BDL	1.20	BDL	0.01	0.15	5.80
Average	6.63	10.67	53.35	23.19	10.73	BDL	BDL	2.07	BDL	0.24	0.25	19.59
Max	46.83	15.20	78.00	48.79	25.00	BDL	BDL	3.50	BDL	1.00	0.43	40.84

APPENDIX-A2

Effluent Discharged (Figure in M³/Hr):(1st April 2018 to 30th September 2018)

Α	Industrial Effluent M³/Hr	171.0
В	Domestic Effluent from BGR Township M³/Hr	50.6
С	Total Effluent Treated (A + B) M³/Hr	221.6
D	Treated Effluent Reused M³/Hr	218.6
E	Effluent Discharged M³/Hr	3.0
F	M ³ of Effluent discharged for 1000 tons of Crude processed	11.01

1. Treated Effluent Quality

(1st April 2018 to 30th September 2018)

SI. No	Parameter	Std,2008	Min	Avg.	Max
1	p ^H value	6.0 - 8.5	6.5	7.3	8.0
2	Oil and Grease, mg/l	5.0	1.0	1.6	4.8
3	Bio-Chemical Oxygen Demand (3 Day at 27°C), mg/l	15.0	1.2	7.5	15.0
4	Chemical Oxygen Demand (COD), mg/l	125.0	28.2	52.4	100.0
5	Suspended solids, mg/l	20.0	5.0	13.7	20.0
6	Phenolic compounds (as C6H5OH), mg/l	0.35	0.010	0.074	0.300
7	Sulphide (as S), mg/l	0.50	0.03	0.08	0.21
8	CN mg/l	0.20	BDL	BDL	BDL
9	Ammonia as N, mg/l	15.0	0.70	1.35	1.80
10	TKN, mg/l	40.0	1.10	4.50	6.20
11	P, mg/l	3.0	0.22	0.13	0.80
12	Cr (Hexavalent), mg/l	0.10	-	BDL	-
13	Cr (Total), mg/l	2.0	-	BDL	-
14	Pb, mg/l	0.10	-	BDL	-
15	Hg, mg/l	0.01	-	BDL	-
16	Zn, mg/l	5.0	-	0.31	-
17	Ni, mg/l	1.0	-	BDL	-
18	Cu, mg/l	1.0	-	0.04	-
19	V, mg/l	0.20	-	BDL	-
20	Benzene, mg/l	0.10	-	BDL	-
21	Benzo (a) pyrene, mg/l	0.20	-	BDL	-

EFFLUENT QUALITY

2. Final Outlet (From the Complex) Effluent Quality

(1st April 2018 to 30th September 2018)

SI. No.	Parameter	Std 2008	Min	Avg.	Max
1	p ^H value	6.0 - 8.5	6.0	7.26	8.5
2	Oil and Grease, mg/l	5.0	1.0	1.88	4.6
3	Bio-Chemical Oxygen Demand (3 Days at 27° C), mg/l	15.0	1.6	7.3	15.0
4	Chemical Oxygen Demand (COD), mg/l	125.0	8.0	53.1	100.0
5	Suspended Solids, mg/l	20.0	2.0	11.5	20.0
6	Phenolic compounds (as C ₆ H ₅ OH), mg/l	0.35	0.01	0.105	2.8
7	Sulphide (as S), mg/l	0.50	0.04	0.132	0.48
8	CN, mg/l	0.20	BDL	BDL	BDL
9	Ammonia as N , mg/I	15.0	0.0	2.39	2.6
10	TKN, mg/l	40.0	0.0	5.18	7.9
11	P, mg/l	3.0	0.0	0.12	0.8
12	Cr (Hexavalent), mg/l	0.10	-	BDL	-
13	Cr (Total), mg/l	2.0	-	BDL	-
14	Pb, mg/l	0.10	-	BDL	-
15	Hg, mg/l	0.01	-	BDL	-
16	Zn, mg/l	5.0	-	0.31	-
17	Ni, mg/l	1.0	-	BDL	-
18	Cu, mg/l	1.0	-	0.06	-
19	V, mg/l	0.20	-	BDL	-
20	Benzene, mg/l	0.10	-	BDL	-
21	Benzo (a) pyrene, mg/l	0.20	-	BDL	-

APPENDIX - A3

Tree Plantation (1st April 2018 to 30th September 2018)

The entire area inside BGR covers with Greenery through massive plantation activities. Through massive plantation work and by giving protection to natural forest growth in side BGR premises, the entire area has become green. The entire plant area where processing plant facilities do not exist has a green cover. This helps in reduction of noise and air pollution level in one hand while on the other hand provides protection to ecological features of the area. The refinery has an excellent quality environment around its complex. Natural greenery can be seen all around the complex and in all seasons of the year.

Tree Census was done by Divisional Forest Office, Chirang. As per census, 84545 numbers of plants which include trees including shrubs, ocular estimated 33000 numbers bamboos in 1150 no. bamboo culms and also trees planted by BGR during 2003 to 2012.

During, 1st April 2018 to 30th September 2018 BGR has planted 14507 nos. of trees.



WITHIN THECOMPLEX AN OLD DEBRIS YARD DEVELOPED INTO GREEN BELT. GROWTH as on 30.11.18



IOCL, BGR TOWNSHIP PLANTATION as on 03.09.2018

Tree Plantation 2018-19



IOCL, BGR TOWNSHIP PLANTATION



J N V, BIJNI PLANTATION, 3500 SAPLING PLANTED

APPENDIX - A 4

Additional Information (1st April 2018 to 30th September 2018)

Effluent reused during the period was around **98.64** % of the total effluent treated which includes plant effluent as well as BGR Township sewer.

Under the Leak Detection and Repair programme (LDAR), BGR is conducting quarterly Fugitive Emission Survey. During the period from 1st April 2018 to 30th September 2018, 23247 potential leaky points checked and 197 Leaky points detected and rectified. By following LDAR program in true spirit, the company could not only avoid potential loss of 55.17 MTA (approx.) of light Hydrocarbon to the atmosphere through fugitive sources but also able to keep healthy work environment in the plants.

To ensure work area quality and health of equipments, quarterly noise survey was conducted covering all the operating plants, control rooms and ambient surrounding the BGR. During 1st April 2018 to 30th September 2018, Noise Survey for two quarters of 2016 -17 has been completed and no abnormality was reported.

As a measure of Haz. Waste Management, M/s Balmer Lawrie & Co. Limited was awarded the contract of mechanized treatment of tank bottom sludge. A new contact has been lined up for processing of accumulated oily sludge, which are stored in the concrete lagoon. Melting pit facility is available for recovering oil from oily sludge.

One old slurry thickener from Petrochemical section was converted to confined space bio-remediation reactor to treat oily sludge with help from IOCL-R&D. The process of bio-remediation started from July 2017 and at present per batch approximately 35 m³ of oily sludge is being processed. From April'18 to Sept'18, 224 MT of oily sludge has been processed in the Bio-reactor.

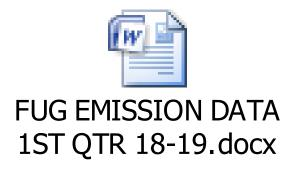


BIO-REMEDIATION FACILITY

Further two more Rain Water Harvesting (Ground Water Recharging) schemes in BGR Township have been implemented during 2016-17.

APPENDIX -A5

Quarterly Fugitive emission Data 1st April 2018 to 30th September 2018





APPENDIX-A6 (a)



Haz Waste Return FORM-4 (2017-18).do

APPENDIX-A6 (b)

Authorization from PCBA for Hazardous Waste

(Management, Handling and Transboundary Movement Rules 2008)



APPENDIX-A7 Detail of Waste water treatment and disposal system.



ANNEXURE-A8 **Quarterly Noise Survey Data**

HSE (ENVIRONMENT) DEPARTMENT



NOISE SURVEY DATA 1ST QTR 18-19.docx



NOISE SURVEY DATA 2ND QTR 18-19.docx

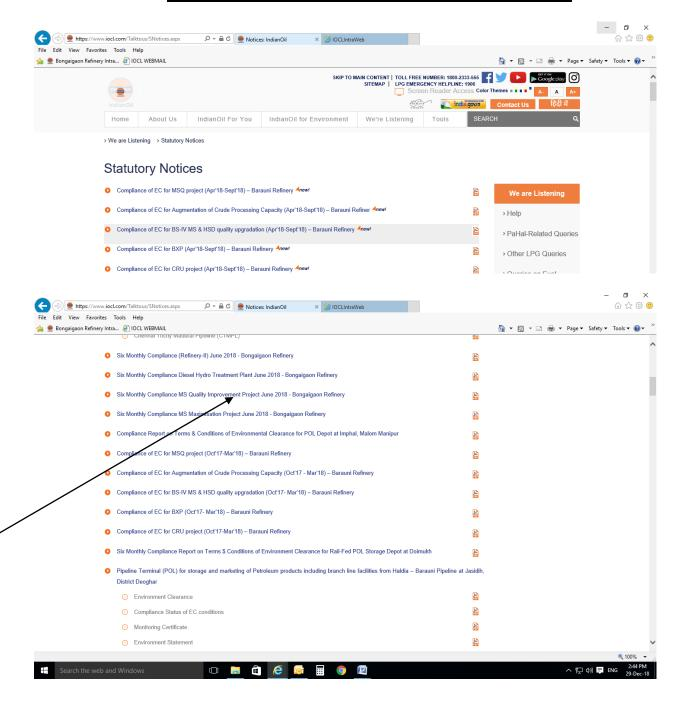
Appendix-A9 Rain Water Harvesting Data

	Status of Rainwater Harvesting								
SI. No	Location	Roof top Area In M ²	Volume of Rainwater harvesting potential (CUM)	Year of implementation					
	Implemented								
1	Rainwater Harvesting at Manjeera Guest House	677	1733	2008-09					
2	Rainwater Harvesting at Deoshri Guest House	581	1487	2008-09					
3	Mandir Complex	833	2132	2011-13					
4	MANAS GUEST HOUSE	639	1636	2011-13					
5	BRPL VIDYALAYA	1361	3484	2011-13					
6	DPS BLOCK-I	704	1802	2011-13					
7	DPS BLOCK-II	1810	4634	2011-13					
8	Artificial Recharge thru' TW # 3 Roof Top water from Canteen, Cycle/Scooter Shades, CISF bldg. etc.	3134	8023	2011-13					
9	Rainwater Harvesting from roof top area of Champa Club	1080	3100	2013-14					
10	Rainwater Harvesting from roof top area of Refinery Club Cum Community Centre	2833	8132	2013-14					
11	Rain Water Harvesting at CISF ADM Building	825	2368	2014-15					
12	Rain Water Harvesting at BGREU Office	275	789	2014-15					
13	CISF Barrack	1050	3013	2015-16					
14	BGR Community Hall	650	1865	2015-16					
15	Gallery of Football Stadium (BGR Township)	988	988 2529 20°						
16	Gallery of Volleyball Stadium (BGR Township)	300	2029						
	Total	17440	46727						

APPENDIX-A10

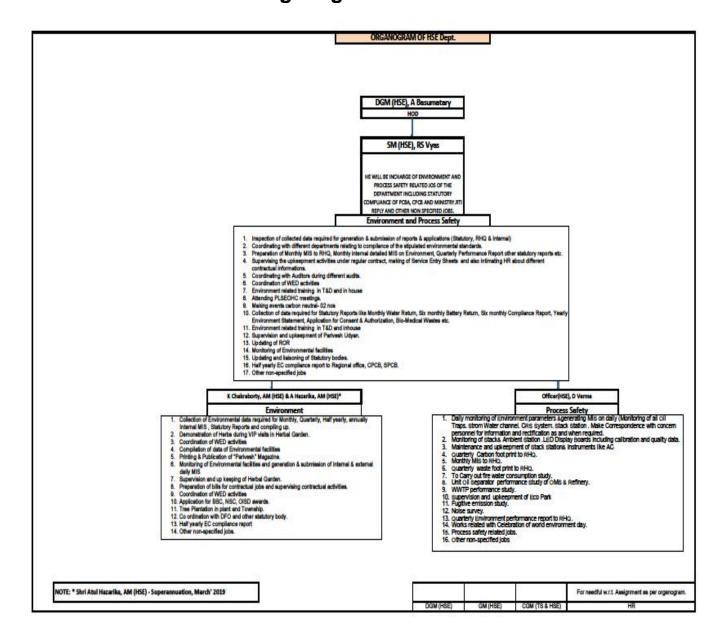
Screen Shot of IOCL Website upload of report

Link: https://iocl.com/Talktous/SNotices.aspx



APPENDIX-A11

HSE Organogram of IOCL-BGR



15.0

APPENDIX-A12



केन्द्रीय प्रदूषण नियंत्रण बोर्ड CENTRAL POLLUTION CONTROL BOARD पर्यावस्था, वन एवं जलवाब् परिवर्तन मंत्रालय भारत सरकार

MINISTRY OF ENVIRONMENT, FOREST & CLIMATE CHANCE GOVT, OF INDIA

C-11012/90/1998-Tech/ (3209

November 29,2018

Speed Post

To

Sh H.K.Sarma
Quality Control Manager
Quality Control Laboratory
Indian Oil Corporation Limited
Bangaigaon
P.O. Dhaligaon-783385
Dist. Chirang Assam

Sub: Notification of Government Analysts of Quality Control Laboratory of Indian Oil Corporation Limited Bangaigaon P.O. Dhaligaon-783385Dist. Chirang Assam, in Govt. of India Gazette-reg.

Ref. Your letter no.: Dated 23,04,2018

Our letter no.: C-11012/90/1998 Tech/3256 Dated 20.07.2016

Sir,

Apropos above, it is to inform that the proposal of substitution of superannuated/fransferred Government Analysts of Quality Control Laboratory of Indian Oil Corporation Limited Bangaigaon P.O. Dhaligaon-783385 Dist. Chirang Assam was approved in the 181st Board Meeting, held on June 19, 2018—and afterward notified in the Covt. of India Gazette No. 439 Dated November 20, 2018 vide notification number Legal 42(3)/87 dated October 3, 2018. The copy of Cazette Notification is enclosed herewith for your reference and record please.

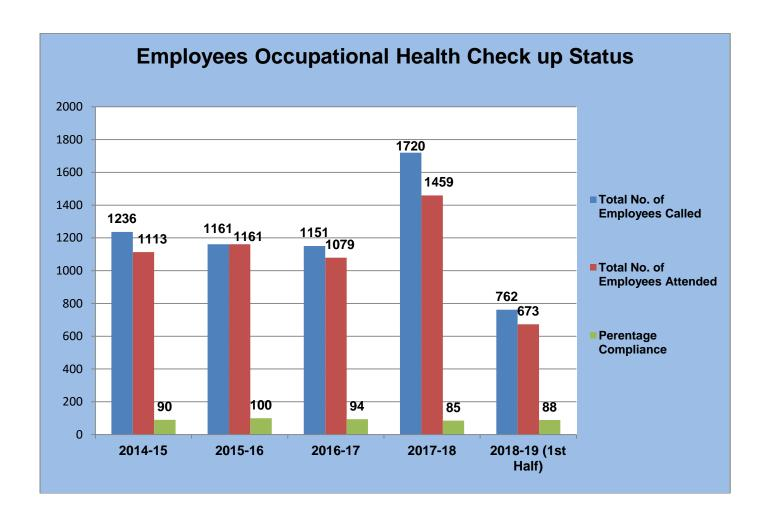
Yours Faithfully

(B.K. Jakhmola)

Scientist-E & Divisional Head Instrumentation Laboratory

Appendix-A13

Employees Occupational Heath Check up Status



Appendix-A14

Flare system.

